EXHIBIT A



US008312091B2

(12) United States Patent

Horstmann et al.

(54) METHODS AND SYSTEMS FOR ORGANIZING MEETINGS

(75) Inventors: **Jens Horstmann**, Santa Clara, CA (US); **Matti Katajamaki**, Sunnyvale, CA

(US); Saeed Zarea, San Jose, CA (US); Susan Potter, Redwood City, CA (US); Miroslav Charles Wiesner, San Jose,

CA (US)

(73) Assignee: Jens Horstmann, Santa Clara, CA (US)

(*) Notice: Subject to any disclaimer, the term of this patent is extended or adjusted under 35

U.S.C. 154(b) by 0 days.

(21) Appl. No.: 13/135,880

(22) Filed: Jul. 15, 2011

(Under 37 CFR 1.47)

(65) **Prior Publication Data**

US 2012/0072506 A1 Mar. 22, 2012

Related U.S. Application Data

- (63) Continuation of application No. 11/818,082, filed on Jun. 12, 2007, now Pat. No. 7,984,099, which is a continuation of application No. 09/864,479, filed on May 23, 2001, now Pat. No. 7,231,423.
- (51) **Int. Cl. G06F 15/16** (2006.01)

(56) References Cited

U.S. PATENT DOCUMENTS

5,682,525 A 10/1997 Bouve et al. 5,717,863 A 2/1998 Adamson et al.

(10) Patent No.: U

US 8,312,091 B2

(45) **Date of Patent:**

Nov. 13, 2012

5,721,764 A 2/1998 Lubachevsky 5,799,151 A 8/1998 Hoffer 5,822,526 A 10/1998 Waskiewicz 5,944,787 A 8/1999 Zoken (Continued)

FOREIGN PATENT DOCUMENTS

JP 11046191 1 2/1999

OTHER PUBLICATIONS

Maniatis, Petros et al. "The Mobile People Architecture." To appear in Mobile Computing and Communications Review, Jul. 1999. 7 pages.

(Continued)

Primary Examiner — Joseph Avellino

Assistant Examiner — Marshall McLeod

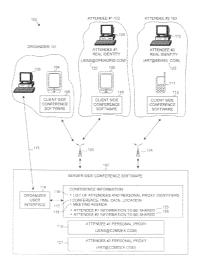
(74) Attorney, Agent, or Firm — Silicon Edge Law Group

LLP; Arthur J. Behiel

(57) ABSTRACT

A conference organizer uses conference software to define a conference and to store conference information on the organizer's computer system. The stored conference information includes a list of attendees, and a personal proxy mailbox for each attendee. Each attendee has a wireless device, such as a personal digital assistant (PDA). The organizer's computer system includes a wireless communication station that can communicate in wireless fashion with the wireless devices of the attendees at the conference. During the conference, an attendee uses his/her wireless device to access the conference information, select another attendee or a group of attendee from the list of attendees, and send the selected attendee or attendees a message. The message can be conveyed to and stored in the personal proxy mailbox or mailboxes of the selected attendee or attendees. The use of personal proxy mailboxes allows attendees to send messages to one another and to receive messages from one another without divulging their primary email addresses.

39 Claims, 2 Drawing Sheets



U.S. PATENT DOCUMENTS

6,011,782	Α	1/2000	DeSimone et al.	
6,018,346	Α	1/2000	Moran et al.	
6,057,841	Α	5/2000	Thurlow et al.	
6,105,055	Α	8/2000	Pizano et al.	
6,161,149		12/2000	Achacoso et al.	
6,163,274	Α	12/2000	Lindgren	
6,175,831	В1	1/2001	Weinreich et al.	
6,230,188	В1	5/2001	Marcus	
6,237,026	В1	5/2001	Prasad et al.	
6,308,201	B1	10/2001	Pivowar et al.	
6,317,777	В1	11/2001	Skarbo et al.	
6,347,301	B1	2/2002	Bearden, III et al.	
6,363,352	B1	3/2002	Dailey et al.	
6,401,085	B1	6/2002	Gershman et al.	
6,507,865	B1	1/2003	Hanson et al.	
6,643,687	B1	11/2003	Dickie et al.	
6,847,940	В1	1/2005	Shelton et al.	
6,912,398	B1	6/2005	Domnitz	
6,931,254	B1	8/2005	Egner et al.	
6,970,827	B2	11/2005	Zeltzer et al.	
7,047,041	B2	5/2006	Vanska et al.	
7,139,722	B2	11/2006	Perrella et al.	
7,231,423	В1	6/2007	Horstmann et al.	
2003/0191676	A1	10/2003	Templeton	
2005/0027581	A1	2/2005	Kjesbu et al.	
2006/0045030	A1*	3/2006	Bieselin	370/260
2006/0168529	A1*	7/2006	Rokosz et al	715/751

OTHER PUBLICATIONS

Appenzeller, Guido et al. "The Mobile People Architecture." Techical [sic] Report: CSL-TR-99-777 Computer Systems Laboratory Departments of Electrical Engineering and Computer Science Stanford University. Jan. 1999. 12 pages.

Maniatis, Petros et al. "IdentiScape: Tackling the Personal Online Identity Crisis." Technical Report: CSL-TR-00-804 Computer Systems Laboratory Departments of Electrical Engineering and Computer Science Stanford University. Jun. 2000. 22 pages.

Stanski, Peter et al. "Document Archiving, Replication, and Migration Container for Mobile Web Users." Proceedings of the 1998 ACM Symposium on Applied Computing, ACM Press 1998. pp. 400-404. Lamming, Mik et al. "Satchel: Providing Access to Any Document, Any Time, Anywhere." ACM Transcations on Computer-Human Interaction (TOCHI). vol. 7, Isse 3. ACM Press. Sep. 2000. 31 pages. Pham, Thai-Lai, et al., "A Situated Computing Framework for Mobile and Ubiquitous Multimedia Access Using Small Screen and Composite Devices." Proceedings of the Eight ACM in 2000. pp. 323-331

Baker, et al. "Supporting Mobility in Mosquito Net." Proceedings of the 1996 USENIX Technical Conference, San Diego, California. Jan. 1996. pp. 1-13.

U.S. Appl. No. 11/818,082, filed Jun. 12, 2007 and entitled, "Interactive wireless device communication system for meetings and conferences." First named inventor: Jens Horstmann.

Lamming, Mik et al., "Satchel: Providing Access to Any Document, Any Time, Anywhere." ACM Transaction on Computer-Human Interaction (TOCHI), vol. 7, issue 3, ACM Press, Sep. 2000.

Pham, Thai-Lai, et al., "A Situated Computing Framework for Mobile and Ubiquitous Multimedia Access Using Small Screen and Composite Devices." Proceedings of the Eight ACM In. 2000.

Baker, et al., "Supporting Mobility in Mosquito Net." Proceedings of the 1996 USENIX Technical Conference, San Diego, CA. Jan. 1996. Pages 1-13.

Bedell, Doug, "Meeting Your New Best Friends Six Degrees Widens Your Contacts in Exchange for Sampling Web Sites." The Dallas Morning News, Personal Technology. 4 pages. Oct. 27, 1998.

^{*} cited by examiner

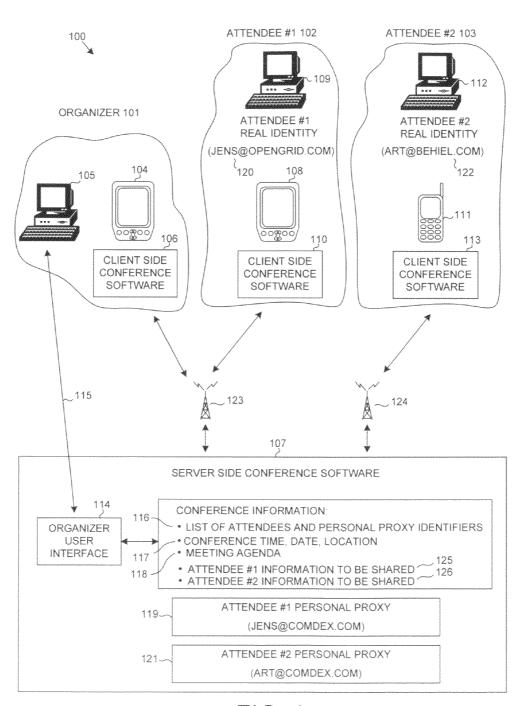


FIG. 1

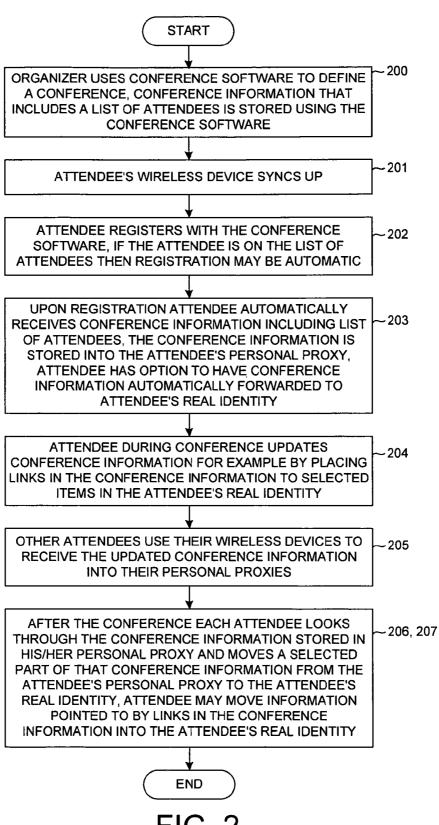


FIG. 2

1

METHODS AND SYSTEMS FOR ORGANIZING MEETINGS

CROSS-REFERENCE TO RELATED APPLICATIONS

This application is a continuation of U.S. application Ser. No. 11/818,082, entitled "Interactive Wireless Device Communication System for Meetings and Conferences," which was filed Jun. 12, 2007, and issued on Jul. 19, 2011, as U.S. Pat. No. 7,984,099. Application Ser. No. 11/818,082 is a continuation of U.S. application Ser. No. 09/864,479, also entitled "Interactive Wireless Device Communication System for Meetings and Conferences," which was filed May 23, 2001, and issued on Jun. 12, 2007, as U.S. Pat. No. 7,231,423. The foregoing documents are incorporated herein by reference.

REFERENCE TO COMPACT DISC APPENDIX

The Compact Disc, which is a part of the present disclosure, includes a recordable Compact Disc (CD-R) containing files and information from which a specific embodiment of an interactive wireless device communication system for meetings and conferences can be built. A portion of the disclosure of this patent document contains material that is subject to copyright protection. All the material on the Compact Disc is hereby expressly incorporated by reference into the present application. The copyright owner of that material has no objection to the facsimile reproduction by anyone of the patent document or the patent disclosure, as it appears in the Patent and Trademark Office patent files or records, but otherwise reserves all copyright rights.

TECHNICAL FIELD

This invention relates to wireless devices and methods therefor.

SUMMARY

A conference organizer uses conference software to define a conference and to store conference information on the organizer's computer system. The stored conference information, 45 in one embodiment, includes the conference name, start date, end date, and the location where the conference will take place. The conference information additionally includes a list of conference attendees, and a personal proxy mailbox for each conference attendee. Each conference attendee has a 50 wireless device, such as a personal digital assistant (PDA). The organizer's computer system includes a wireless communication station (for example, disposed at the location of the conference such as in the conference hall) that can communicate in wireless fashion with the wireless devices of the 55 conference attendees at the conference. During the conference, an attendee can use his/her wireless device to access the conference information, select another conference attendee from the list of attendees, and send the selected attendee a message such that the message is stored in the personal proxy 60 mailbox of the selected attendee. The use of personal proxy mailboxes allows attendees to send messages to one another and to receive messages from one another without divulging their primary email addresses. The primary email address of an attendee may, for example, be the primary business email address of the attendee. Examples of attendees include the conference organizer, exhibitors at the conference, sponsors,

2

speakers at the conference, and others attending the conference who are not exhibitors, sponsors, speakers or organizers.

After collecting messages and/or other information into his/her personal proxy at the conference, an attendee can use his/her wireless device and the conference software to move selected parts of the collected information from the attendee's personal proxy to another location (for example, into the attendee's primary email inbox and/or onto the attendee's personal computer). Some period of time after conclusion of the conference, attendee access to their personal proxies on the organizer's computer system is suspended and the storage space on the organizer's computer system used to store the personal proxy information is made available for other uses.

Other embodiments and novel aspects are set forth in the detailed description below. Accordingly, this summary does not purport to define the invention. The invention is instead defined by the claims.

BRIEF DESCRIPTION OF THE DRAWINGS

FIG. 1 is a diagram of an interactive wireless device communication system for meetings and conferences in accordance with one embodiment.

FIG. 2 is a flowchart of a method carried out by the system of FIG. 1.

DETAILED DESCRIPTION OF THE PREFERRED EMBODIMENTS

Example 1

FIG. 1 is a diagram of a first example of a conference system 100. Conference system 100 involves software executing on a computer system of a conference organizer 101 as well as software executing on computer systems of attendees 102 and 103. The conference software executing on the organizer's computer system in this embodiment is the very same software as the software executing on the computer system of each attendee. In each system, there is software 40 (sometimes called "client side" software) that executes on a wireless device and there is other software (sometimes called "server side" software) that executes on a computer such as a desktop computer or network of computers. In the illustrated example of FIG. 1, the organizer 101 has a wireless device 104 and a desktop personal computer 105.

Client side conference software 106 executes on wireless device 104 whereas server side software 107 executes on desktop personal computer 105. Attendee #1 102 also has a wireless device 108 and a desktop personal computer 109. Wireless device 108 executes client side conference software 110 whereas desktop personal computer 109 executes server side software identical to the software executing on personal computer 105. Attendee #2 103 also has a wireless device 111 and a desktop personal computer 112. Wireless device 111 executes client side conference software 113 whereas desktop personal computer 112 executes server side software identical to the software executing on personal computer 105. All of computers 105, 109 and 112 are coupled to a network (most likely the Internet) such that they can send information to one another via the network if instructed to do so.

Wireless devices 104 and 108 are personal digital assistant (PDA) devices whereas wireless device 111 is a wireless-application-protocol (WAP) telephone. Client side software 106 and 110 may therefore be different from client side software 113 in that it executes on a different hardware platform. It is substantially the same, however, in the way that it communicates with the server side software.

FIG. 2 is a flowchart in accordance with the embodiment of FIG. 1. Organizer 101 uses an organizer user interface 114 of server side software 107 executing on the organizer's computer system to define a conference (step 200). This setting up of the conference may be done either via the wireless device 5 104 or the desktop computer 105. Arrow 115 in FIG. 1 represents the organizer's defining the conference using the screen and keyboard of desktop computer 105.

In one embodiment, the organizer defines the conference by specifying a list of conference attendees 116, and the time, 10 date, and location 117 of the conference. Organizer 101 may also enter other conference information including a conference agenda 118. An attendee may wish to share certain information with the others at the conference. This information may include background information on the attendee, a digital business card, a picture of the attendee, biographical information on the attendee, emails or other communications, information on products or services offered by the attendee, advertising material, technical specifications, and/or written work product of the attendee. Information to be shared may 20 include written textual information, video information, digital pictures, audio information or other types of information stored in digital form.

In one embodiment, the organizer defines the conference by specifying conference information 117, e.g. the conference name, start date, end date, and the location where the conference will take place (e.g., city, state, country). The organizer also associates the conference with a list of conference attendees 116. Organizer 101 may also enter other conference information, including lists of sessions and exhibits. Sessions are presentations to groups of conference attendees, and exhibits are company displays, such as a booth on the conference floor. The organizer specifies sessions and exhibits by name and location, and additionally specifies sessions using an abstract of the session content, a start time, and an 35 end time.

Organizer 101 may also specify personalized conference agendas 118 for individual attendees. Attendees can set their agendas by e.g. signing up for sessions or accepting invitations from other attendees. An attendee may wish to share 40 certain information with the others at the conference. This information may include background information on the attendee, a digital business card, a picture of the attendee, biographical information on the attendee, emails or other communications, information on products or services offered 45 by the attendee, advertising material, technical specifications, and/or written work product of the attendee. Information to be shared may include written textual information, video information, digital pictures, audio information or other types of information stored in digital form.

In the example of FIG. 1, organizer 101 uses user interface 114 to compile such information from attendees #1 and #2 in such a manner that the agenda 118 includes, for each attendee, detailed information on each attendee and a summary of what each attendee will contribute or share or present at the conference. The agenda 118 in one embodiment is a plurality of interlinked web pages. A top-level web page of the agenda may, for example, for each attendee include a link or links to the information that that attendee wishes to share. A viewer of the web-based agenda 118 can access web-based agenda 118, 60 select an attendee of interest, and then click on a link to access additional web-pages for that attendee, where the additional web pages include the more detailed information to be shared. The server side software 107 provides, through user interface 114, assistance in making such a web-based agenda that 65 incorporates information to be shared from the various attendees into the web-based agenda.

4

The agenda may, for example, be a schedule or time table of a conference, where some of the attendees are speakers and where links associated with each speaker can be selected to find more detailed information on the topic to be presented by the speaker. In another example, the conference may be a convention or trade show where some of the attendees are exhibitors and where links associated with each exhibitor can be selected to find more detailed information on products offered by the exhibitor. In another example, the conference may be a business meeting where some of the attendees are reporting their progress on certain action items and where links associated with each reporting attendee can be selected to find a detailed report prepared by the attendee on the action item.

In the example of FIG. 1, each attendee has a "real identity" as well as a "personal proxy." The personal proxy is maintained on the organizer's computer system. The personal proxy 119 for attendee #1 in the example of FIG. 1 is a mailbox and storage space identified "JENS@COMDEX.COM" This "JENS@COMDEX.COM" mailbox and storage area is a "proxy" in the sense that it, at least to some degree, allows attendee #1 to receive information and communicate with others at the conference without divulging the real identity 120 of attendee #1 ("JENS@OPENGRID.COM") to others at the conference. In this example, JENS@OPENGRID.COM is the primary business email address of attendee #1. Attendee #1 does not want others at the conference to be able to send attendee #1 unwanted advertisements and solicitations to the attendee's primary email address because such voluminous solicitations would obscure more important communications attendee #1 might receive via JENS@OPENNGRID.COM. Attendee #2 also has a personal proxy 121 and a real identity

One or more wireless communication stations 123 and 124 are disposed at the physical location of the conference. These wireless communication stations 123 and 124 are coupled to the organizer's computer system. The wireless communication stations are, in one embodiment, relatively low power RF transmitters/receivers that are adequately powerful to provide communication with the wireless devices within the conference location, but are not so powerful that they transmit much beyond the conference location. In some embodiments, the wireless communication stations are infrared beaming stations (for example, Clarinet EtherIR Star 1000 devices that have wired Ethernet connections to the organizer's computer system).

An attendee on the list of attendees 116 travels to the conference place with his/her wireless device. Alternatively, attendees can rent, purchase, or borrow a suitable wireless device at the conference place. In any case, when the wireless device of the attendee comes within a communication range of a wireless communication station at the conference place, wireless communication is established (step 201) with server side software 107 of the organizer's computer system. If an attendee #1 is on the list of attendees 116, then attendee #1 is registered (step 202) with the conference software executing on the organizer's computer system. In some embodiments, attendee #1 must be manually registered by personnel at a greeting desk at the conference such that the personnel registers the attendee via desktop computer 105. In other embodiments, the organizer computer system sends the wireless device of the attendee a request to register. The attendee so alerted may then use his/her wireless device to send a communication back to the organizer's computer system that causes the attendee to be registered. In other embodiments, the attendee is automatically registered by the organizer's

computer system when communication is established with the attendee's wireless device.

Upon registration, the organizer computer system sends updated conference information (step **203**) to the attendee's wireless device. The updated conference information may, 5 for example, include an up-to-date version of agenda **118** and an up-to-date version of the list of attendees **116**. A copy of this updated conference information may be moved into the personal proxy of the attendee.

In the illustrated example of FIG. 1, attendee #2 103 is also 10 present and registered at the conference, the wireless device 111 of the attendee #2 being in wireless communication with wireless communication station 124. Attendee #1 102 has provided information to be shared 125. Attendee #2 103 has provided information to be shared 126.

In the method of FIG. 2, attendee #1 during the conference updates (step 204) his/her information to be shared 125. Attendee #1 may do this at the conference using wireless device 108. In the case where attendee #1 is a participant in a business meeting, attendee #1 may learn that another partici- 20 pant would like access to certain information that resides on the computer system 109 of the first attendee. First attendee #1 may therefore use wireless device 108 at the business meeting to provide a link (the link is present in the information to be shared 125) to that information such that another 25 participant at the business meeting can use the link to access the information. Alternatively, attendee #1 may use wireless device 108 to instruct software executing on desktop computer 109 to move selected information from desktop computer 109 to the organizer's computer system so that the other 30 participant can access it there.

In the case where attendee #1 is an exhibitor at a trade show convention, attendee #1 may use desktop computer 109 to change his/her digital exhibit information for certain products or services. The exhibitor (attendee #1) may use the webbased interface of the software executing on the organizer's computer system to change this exhibit information. In the situation where the information to be shared by attendee #1 is incorporated into the part of the agenda reserved for attendee #1, the ability to change the information to be shared once the 40 conference is in progress allows attendee #1 (in this case attendee #1 is an exhibitor) to update his/her portion of the agenda rapidly without requiring intervention of the conference organizer.

In the example of FIG. 2, attendee #2 accesses the updated 45 conference information (step 205) as updated by attendee #1. Where attendee #1 is a participant in a business meeting and provides a link to information on computer 109, attendee #2 can use the link to access the information on computer 109. Alternatively, attendee #1 may have moved information from 50 computer 109 to be part of "attendee #1 information to be shared" 125. Attendee #2 then accesses the information in "attendee #1 information to be shared" 125. Alternatively, attendee #1 may have moved information from computer 109 directly into the personal proxy 121 of attendee #2. This may 55 be accomplished, for example, by sending an email-like message containing the information from computer 109 to ART@COMDEX.COM, where attendee #1 causes this email-like message to be sent using wireless device 108.

In this way, the conference software and the wireless 60 devices provide a mechanism for attendees at the conference to exchange information. An attendee carrying only a wireless device can walk around a convention and exchange information with another attendee carrying only a wireless device. Similarly, two attendees at a business meeting can exchange 65 information using only wireless devices. The entry for an attendee in the list of attendees may include the personal

6

proxy name (JENS@COMDEX.COM is a personal proxy name in this example) of the attendee such that other attendees can select that personal proxy name as a destination address for a message.

In the example of FIG. 2, once the information from attendee #1 is present in personal proxy 121 of attendee #2, attendee #2 moves at least some of that information from personal proxy 121 to the real identity 122 (step 206) of attendee #2. Attendee #2 can use wireless device 111 or desktop computer 112 to initiate this move of information.

In one example, attendee #2 collects a great deal of information at a trade show conference. The information is collected into personal proxy 121 in the form of stored files. Attendee #2 leaves the conference and returns to his/her office. Desktop computer 112 is located at the office. Attendee #2 uses desktop computer 112 to review the information in personal proxy 121. Attendee #2 uses the conference software executing on desktop computer 112 to move selected parts of that information from personal proxy 121 on the organizer's computer system to a storage location of computer 112. Attendee #1 does the same. Attendee #1 looks through information stored in the personal proxy 119 of attendee #1 and moves (step 207) selected parts of that information from personal proxy 119 on the organizer's computer system to a suitable storage location on computer 109.

After a certain amount of time, the server side conference software 107 executing on the organizer's computer system deletes all personal proxies including personal proxies 119 and 121. Attendees that wish to retain information in their personal proxies therefore must move that information to another suitable storage location before the organizer computer system deletes the information in the personal proxies. In other embodiments, the organizer computer system sends attendees potentially interesting information prior to deletion, or sends attendees an alert prior to deletion.

In some embodiments, the organizer 101 is one of the attendees and wireless communication station 123 is disposed in a conference room within the organizer's office. Each business meeting taking place in the conference room is defined in the conference software by a conference date and time and a list of attendees. In one embodiment, the conference software is part of an office software suite. The conference software may, for example, work in conjunction with or be incorporated into a program such as Microsoft's Outlook program. Rather than just syncing conference information into a regular folder in Outlook, the conference software provides a virtual folder accessible through Outlook that contains, on a per-conference basis, conference information (conference information includes, among other things, contacts, a calendar, notes, and messages). Such integration with Outlook allows the attendee to create an overlay with another regular Outlook folder such that the attendee can move (e.g., drag and drop) selected items from the virtual folder to the other regular folder, where both the virtual folder and the regular folder are accessible from Outlook.

Although the collection of information using personal proxies is explained here as being collected on the organizer's computer system, the information may also be collected elsewhere. For example, the conference software provides an option to each attendee to have information flowing into the attendee's personal proxy forwarded straight through the personal proxy and directly to another destination. The attendee, for example, enters the real identity (for example, another email address) into the conference software such that information flowing into the personal proxy is automatically forwarded to the real identity. When this forwarding option is selected, the conference software still serves to allow others at

the conference to send information to the attendee without the others ever knowing the ultimate destination for the information. The information, however, rather than being stored on the organizer's computer system, is stored elsewhere (for example, on the computer system of the attendee).

Example 2

A second example of a conference system is now described. The server-side conference software is different 10 from the client-side conference software. In one specific embodiment, the computer system upon which the serverside software executes includes a DELL server coupled to the internet, a Sun Solaris database server, a local computer system at the conference location that is coupled to the internet, 15 a 802.11 wireless access point device, and an IR beaming station. The server-side conference software executes on top of Weblogic application server software that in turn runs on a Windows 2000 operating system that in turn runs on the DELL server. This server-side conference software provides 20 a web-based interface. The conference organizer uses the local computer at the conference location to access the DELL server via the Internet and the web-based interface. The server-side software running on the DELL server communicates with an Oracle database (another part of the server-side 25 software) running on the Sun Solaris database server. The conference information (for example, the list of attendees, the list of exhibitors, product information, the conference agenda, agendas personalized by attendees, attendee buddy lists, session data, attendee message inboxes and message 30 outboxes) is stored on the Sun Solaris database server. Both the 802.11 wireless access point and the IR beaming station are located at the conference location and are coupled via Ethernet connections to the local computer.

The attendee wireless devices in one specific system of 35 Example 2 include: 1) laptop computers, 2) Compaq iPaq pocket PCs, and 3) Palm OS based PDA devices. The laptop computers and iPaq pocket PCs communicate in wireless fashion with the 802.11 wireless access point. The wireless access point may, for example, be a wireless access point 40 ing. For example, this software forwards messaging requests available from IBM, CISCO or Linksys. The Palm OS based PDA devices communicate with the IR beaming station using the IrOBEX infrared communication protocol. The IR beaming station may, for example, be an IR beaming station available from Clarinet Systems. The conference system of 45 Example 2 may include multiple such IR beaming stations and multiple such 802.11 wireless access points.

Using a wireless device at the conference, a first attendee can select a second attendee's name from a list of attendees, compose a message to the second attendee, and send the 50 message to a personal proxy mailbox of the second attendee without knowing the primary email address of the second attendee. The second attendee can then respond to the first attendee using the second attendee's personal proxy mailbox name as the source of the message such that the first attendee 55 does not learn the primary email address of the second attendee. Accordingly, a conference attendee can communicate by sending and receiving messages without divulging the attendee's real identity (for example, without divulging the attendee's primary email address). Although the personal 60 proxy mailboxes may be usable by attendees for some period of time before and after the conference, the personal proxy mailboxes are only accessible for a time period that is roughly coextensive with the duration of the conference.

Conference software 107 can group collections of attend- 65 ees together based upon e.g. a common interest and facilitate inter-group sharing of information. For example, attendees

8

associated with a given interest-based group can send messages to other group members to set up meetings. Group membership may be derived from attendee sign-up information or can be based upon enrollment. In one embodiment conference software 107 supports the following types of attendee groupings: conference, session (a presentation to a group of attendees), exhibit (e.g., a booth on the conference floor), company, buddies, and "birds of a feather" (like buddies, but sponsored by a company). Group members can then communicate with one another using various forms of messages. For example, notifications, invitations, or announcements can be directed to individuals or groups for immediate delivery or selective retrieval. The use of proxies allows attendees to participate in groups without divulging their primary email address.

The Compact Disc Appendix (the entire contents of the Compact Disc Appendix is part of this patent document and is hereby expressly incorporated by reference into this patent document) includes client-side conference software in accordance with Example 2 (executes on the attendee wireless devices) as well as server-side conference software in accordance with Example 2 (executes on the organizer's computer system). The following listing of directories and sub-directories describes briefly the contents of each directory and subdirectory of a CD appendix that includes the source code for a specific working embodiment of the invention. The source code is annotated with further descriptive language, and is fully enabling.

Files within the following "palm" directory contain client software that resides on a portable digital assistant that runs the Palm Operating System, or Palm OS®.

./palm/app/common: These files are "common" in the sense that they are shared among the various software components running on the client Palm-enabled device. Shared, or "common," resources include global variables and global properties. Shared resources also include common functionalities, such as sending messages from one layer to another.

./palm/app/messaging: This software facilitates messagto an infrared communication engine for forwarding to a

./palm/app/profile: This software allows client-side users to log into the system.

./palm/app/session: A session is a presentation to a group of people at a conference. This software includes a session engine that orders and retrieves specific sessions defined by a conference organizer.

./palm/app/util: This directory contains a utility that decomposes strings.

./palm/comm: This directory contains a communication (or "comm") layer. In general, the comm layer returns the appropriate classes to handle networking or data-layer operations.

./palm/comm/db: This directory contains communication software that returns the appropriate classes to handle profiles, preferences, session data, messages, and user data.

./palm/comm/net: This directory contains communication software that returns the appropriate classes to handle lowerlevel IR functionality (infra-red communication between client and server).

./palm/structs: This directory contains data structures that define the physical layouts for related collections of data.

./palm/ui: This directory contains objects defining the client-side user interface.

./palm/ui/comp: This directory includes components that allow the client user to customize the palm user interface.

Files within the following "server" directory contain server software that resides on a server that runs Win2000 Server (also Solaris). The application servers are clustered to handle server failover.

./server/cachemgr: This directory includes a cache manager that speeds requests for frequently accessed information, such as lists of conference attendees.

/server/clarinet: Clarinet Systems, Inc.® is a company that provides IR connectivity to enable users of handheld appliances, such as those using the Palm OS® to communicate 10 over a network. The various "clarinet" directories include IR connectivity software from or adapted from Clarinet Systems, Inc.®

/server/ejb: Enterprise JavaBeans (ejb) is a specification for creating server-side scalable, transactional, multi-user secure enterprise-level applications. The objects in the ejb directories encapsulate the data models and the business logic of this software.

/server/i18n: This directory contains an internationalization object that simplifies adapting this software to communicate with users in different languages (e.g., Spanish and English).

/server/interfaces: This directory includes software that facilitates access to objects that define a data model layer, a business logic layer, and an interface layer

/server/internal: This directory includes software that 25 changes string format.

/server/jsp: JSP stands for JavaServer Pages™. This directory includes JSP administration interface pages and forms that allow users or marketing people to add users or components.

/server/locale: This directory includes software related to internationalization, including a unique set of properties for each supported language.

/server/mailsetup: This directory contains an object that provides communication with a mail server. The object manages the mail server, e.g. facilitating the creation, maintenance, and deletion of mail accounts.

*/server/messaging: This directory includes an object that allows users to send, receive, reply, or delete messages.

/server/objects: This directory includes data structures used by the entire server system.

/server/ogirproxy: This directory includes a software proxy that facilitates communication between the application server and the IR connectivity software.

/server/palmutils: This directory includes a number of utilities that convert data and information into the Palm data- 45 base (pdb) format.

/server/request: This directory includes software that parses types of user requests and calls functions to prepare responses to the requests.

/server/servlets: This directory includes objects that 50 handle client requests by communicating with EJBs through the interfaces and composing reply messages in a format understood by clients.

/server/systmgr: Enables Enterprise JavaBeans and application server processes running on different hardware to share information in a clustering setup. $_{55}$

/server/util: This directory includes objects used by the application server.

/ui: The "ui" directories define the server user interfaces. There are several types to facilitate use with different types of devices

The organizer's computer system in this case includes the DELL server, the Sun Solaris server, the local computer, the 802.11 wireless access point coupled to the local computer, and the IR beaming station coupled to the local computer despite the fact that part of the system may be operated by an entity other than the conference organizer. Additional details on the conference system of Example 2 are found on the

10

Compact Disc Appendix in the documents entitled: 1) "API Document For Interactive Wireless Device Communication System for Meetings and Conferences"; and 2) "Calypso Client-Side Design (Palm)". Paper copies of these documents are also submitted herewith, and are also incorporated herein by reference. The API Document contains comments, definitions, and a pseudocode computer program listing.

Although the invention is described above in connection with specific exemplary embodiments, the present invention is not limited thereto. Any suitable type of wireless communication station can be employed. The particular wireless communication stations in the examples above are but examples. Similarly, any suitable type of wireless device can be employed. The particular wireless devices in the examples above are but examples. The conference organizer's computer system may involve a single hardware server platform and associated wireless communication device, or may involve multiple computer systems that are coupled together via a network or networks. Accordingly, various modifications, adaptations, and combinations of various features of the described embodiments can be practiced without departing from the scope of the invention as set forth in the claims.

What is claimed is:

1. A method for organizing a meeting, occurring at a physical meeting location, using software executing on a computer system, the method comprising:

storing meeting information associated with the meeting, the meeting information including a database listing the physical meeting location and attendees of the meeting, the attendees registered to attend the meeting at the physical meeting location and including a first attendee and a second attendee;

associating first and second ones of the attendees with respective first and second primary electronic addresses; assigning a first personal proxy to the first one of the attendees and a second personal proxy to the second one of the attendees, the first personal proxy having a first personal proxy mailbox and first personal storage space and the second personal proxy having a second personal proxy mailbox and second personal storage space;

wherein the first and second personal proxy mailboxes allow the first and second ones of the attendees to send messages to one another and to receive messages from one another without divulging their respective first and second primary electronic addresses;

communicating with a first wireless device of the first attendee and a second wireless device of the second attendee to convey updated meeting information, the updated meeting information including an updated attendee list;

receiving, from the first attendee, a message directed to the second personal proxy mailbox; and

directing the message to the second attendee using the second primary electronic address.

- 2. The method of claim 1, further comprising directing the message to the second attendee at the second personal proxy mailbox.
- 3. The method of claim 1, further comprising associating the first attendee with first sharing information to be shared during the meeting, wherein the first sharing information includes a picture of the first attendee.
- **4**. The method of claim **3**, further comprising, responsive to a download request from the second attendee, sending the picture of the first attendee to the second wireless device.
- 5. The method of claim 3, further comprising updating the first sharing information to include video information.
- **6**. The method of claim **3**, wherein the first attendee sharing information specifies a second location.
- 7. The method of claim 6, wherein the second location is within the meeting location.

- **8**. The method of claim **1**, wherein the first and second wireless devices are telephones.
- **9**. The method of claim **8**, further comprising communicating with the first and second wireless devices using a wireless communication station at the meeting location.
- 10. The method of claim 1, wherein a meeting organizer is one of the attendees, the meeting organizer attending the meeting at the meeting location with the first and second attendees, and wherein the meeting organizer utilize a wireless access point at the location to communicate with the first 10 and second wireless devices.
- 11. The method of claim 1, wherein a meeting organizer defines the meeting by selecting the attendees, and by entering the meeting location, a start date, and an end date.
- **12**. The method of claim **1**, further comprising storing 15 digital pictures in the first and second personal storage spaces.
- 13. The method of claim 12, wherein the digital pictures include a picture of the first attendee.
- 14. The method of claim 1, further comprising receiving links from the first attendee to selected information stored on 20 a computer other than the computer system and updating the meeting information to include the links.
- **15**. The method of claim **1**, further comprising defining an attendee group from a subset of the attendees of the meeting.
- 16. The method of claim 15, further comprising directing a 25 notification to the attendee group.
 - 17. The method of claim 16, further comprising:
 - receiving an announcement from a third of the attendees in the attendee group; and
 - sending the announcement to others of the attendees in the group without sending the announcement to all the attendees.
- 18. The method of claim 15, wherein defining the attendee group includes specifying a group location.
- 19. The method of claim 1, wherein the meeting is a conference.
- 20. The method of claim 1, further comprising sending requests to register for the meeting to the first and second wireless devices.
- 21. The method of claim 1, further comprising, responsive to a request from the first wireless device, sending information from the personal storage space of the first attendee to the first wireless device.
- 22. The method of claim 1, further comprising, responsive to a request from the second wireless device, sending information from the personal storage space of the first attendee to the second wireless device.
- 23. The method of claim 1, further comprising receiving a forwarding option from the second attendee, wherein directing the message to the second attendee is based on the forwarding option.
- 24. The method of claim 23, further comprising receiving a forwarding option from the first attendee; and receiving, from the second attendee, a second message directed to the first attending using the first personal proxy mailbox, and storing the second message in the first personal proxy mailbox without directing the second message to the first primary electronic address based on the forwarding option from the first attendee.
- 25. The method of claim 1, wherein the first and second attendees have respective first and second attendee names, the method further comprising generating first and second attendee identifiers for the first and second personal proxy mailboxes, each of the first and second attendee identifiers having a one part indicative of the respective attendee name and another part common to the identifiers.

12

- **26**. The method of claim **1**, further comprising receiving a second message from the first wireless device and posting the second message to the attendees.
- 27. The method of claim 26, wherein posting the second message comprises sending the message to first and second personal proxy mailboxes.
- 28. The method of claim 27, further comprising maintaining a message board, wherein posting the message comprises depicting the message on the message board.
- 29. The method of claim 27, wherein posting the message includes examining first and second forwarding options associated with the first and second attendees and sending the message to at least one of the first and second primary electronic addresses based on the forwarding options.
- **30**. The method of claim **1**, further comprising sending a map of the meeting location to the first and second wireless devices.
- 31. The method of claim 1, further comprising organizing the attendees into attendee groupings.
- **32**. The method of claim **31**, wherein the attendee groupings include a company grouping.
- 33. The method of claim 31, wherein the attendee groupings include a buddies grouping.
- 34. The method of claim 31, further comprising including the first attendee in a buddy group that is a subset of the attendees, receiving an invitation, notification, or announcement from the first attendee directed to the buddy group, and directing the invitation, notification, or announcement to the attendees in the buddy group.
- **35**. The method of claim **31**, wherein the organizing is based on attendee sign-up information.
- **36**. The method of claim **31**, wherein the organizing is based on enrollment in the meeting.
- **37**. The method of claim **1**, further comprising identifying a subset of that list of attendees as present at the meeting.
- 38. A computer system for communicating information about a meeting, held at a physical meeting location, with a plurality of wireless devices, the computer system comprising:
 - server-side storage storing an address specifying the meeting location and a list of attendees to attend the meeting at the meeting location, the server-side storage correlating first and second ones of the wireless devices with respective first and second ones of the attendees in the list of attendees; and maintaining first and second personal proxies, first and second primary email addresses, and first and second forwarding options for the respective first and second attendees on the list of attendees; and
 - an interface to communicate with the first and second wireless devices to allow the first and second attendees to convey respective first and second sharing information from their respective first and second wireless devices to their respective first and second personal proxies;
 - wherein the interface further allows the first attendee, using the first wireless device, to select the second attendee from the list of attendees, compose a message to the second attendee, and send the message to the second personal proxy without knowing the primary email address of the second attendee; and
 - wherein the interface selectively forwards the message to the second primary email address based on the second forwarding option.
 - 39. The computer system of claim 38, further comprising first and second client software executing on the first and second wireless devices to communicate with the interface.

* * * * *

UNITED STATES PATENT AND TRADEMARK OFFICE

CERTIFICATE OF CORRECTION

PATENT NO. : 8,312,091 B2 Page 1 of 1

APPLICATION NO. : 13/135880

DATED : November 13, 2012 INVENTOR(S) : Jens Horstmann et al.

It is certified that error appears in the above-identified patent and that said Letters Patent is hereby corrected as shown below:

Title Page, item (57); Abstract, line 11, the last word "attendee" should be changed to --attendees--.

Column 9, line 24, the sentence should end with a --.--.

Claim 1, Column 10, line 33, "associating first" should read --associating the first--.

Claim 24, Column 11, line 55, the word "attending" should be changed to --attendee--.

Claim 25, Column 11, line 65, "a one" should read --one--.

Signed and Sealed this Twelfth Day of February, 2013

Teresa Stanek Rea

Acting Director of the United States Patent and Trademark Office