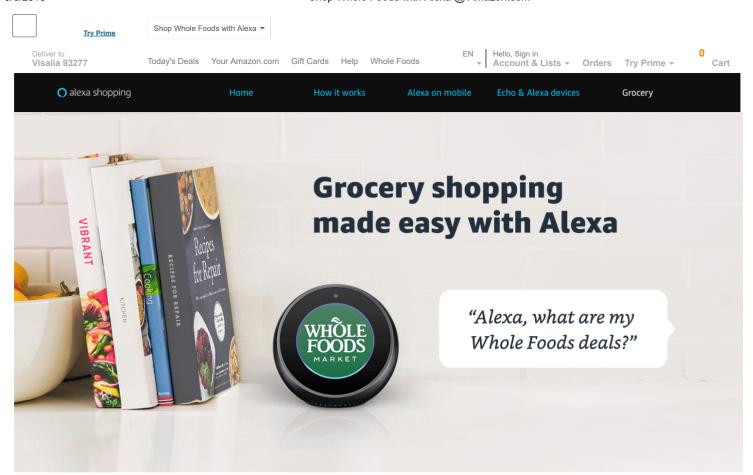
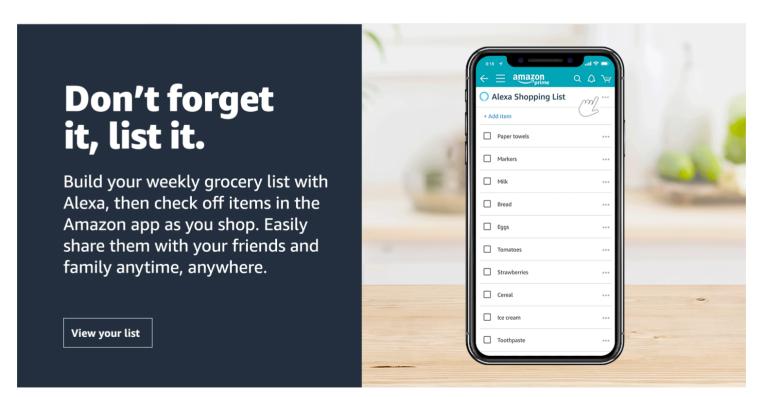
EXHIBIT 17







Prime members save more

Shop and save with Alexa. Just ask "Alexa, what are my Whole Foods deals?" each week to discover the latest Prime member deals.





"Alexa, add avocados to my Whole Foods cart."

Learn more about Whole Foods Market delivery (available in select cities).



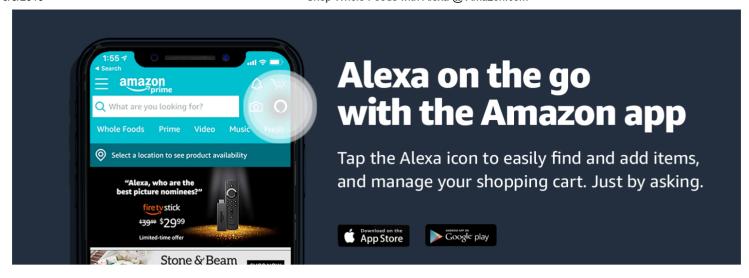
"Alexa, add eggs to my Fresh cart."

Learn more about Amazon Fresh delivery (available in select cities).



"Alexa, add milk to my Prime Now cart."

about Prime Now (available in select cities).



Alexa FAOs

There's a Whole Foods Market in my city. Can I voice shop for my groceries?

Just ask, "Alexa, shop Whole Foods" and she will let you know. To voice shop from Whole Foods Market, you need to be in an area where Whole Foods Market is available for Prime Now delivery and/or in-store pick-up. If it is not yet available in your area, you'll get an email when the Whole Foods service comes to your area. Voice shopping for Whole Foods Market is currently available on all Alexa-enabled devices including Echo, Dot, Tap, Show, Spot, and devices with Alexa Voice Service (AVS) such as the Sonos One and the Moto smart speaker.

Do I need Prime to shop Whole Foods Market with Alexa?

Yes. If you aren't a Prime member, you can use Alexa to add items to your Whole Foods Market cart. When you begin checkout via Prime Now, you'll be asked to sign up for a Prime trial or membership.

How do I request items from Whole Foods Market?

It's easy. Just ask, "Alexa, add [item] to my Whole Foods cart" for any grocery item. After the first item you add to your cart, Alexa will ask if you want to add anything else, making it easy for you to add several items to your Whole Foods Market cart.

If you forget to specify "Whole Foods," Alexa will consider where the item is available, your purchasing behavior, other customers' purchasing behavior, and add the item to your Whole Foods Market cart or your Amazon cart. If Alexa isn't sure whether you want the item from Whole Foods Market or Amazon, Alexa will ask. You can also check what's in your Whole Foods cart at any time by asking "Alexa, what's in my Whole Foods cart?"

How does Alexa decide which item to add and how can I change it?

If you've bought the item before, Alexa will select the same item you previously purchased. If you've bought a few different flavors or sizes, Alexa will add one of them and you can easily see the others and switch in the cart. If you haven't bought the item before. Alexa will pick the most popular item amongst customers. Sometimes Alexa will need a bit more information to pick an item, for example if you ask for "milk," she'll ask whether you prefer 2%, organic, etc. You can always switch the item that Alexa picked for a different one. Simply go to the Whole Foods Market cart in the Prime Now app or website. Tap the "switch item" button next to the item you want to change, to pick a different one. Sometimes Alexa doesn't have enough information to pick an item for you. When that happens, she'll put your request into your cart to help you remember you wanted to buy that item, with a search link next to it so you can easily find what you're looking for.

How do I learn more about Prime member savings?

All Prime shoppers can enjoy an extra 10% off select items and Prime member deals at Whole Foods Market. Learn more here.

If I'm a Fresh member, how do I shop for groceries from Whole Foods Market?

As a Fresh member, you can use Alexa to shop Whole Foods Market by saying "add [item] to my Whole Foods cart" and you can add Fresh items by saying "add [item] to my Fresh cart." When you ask for a grocery item without specifying which store you want it from, Alexa will add it to your Fresh cart. If she isn't sure whether you want an item from Amazon or from Fresh, she will ask.

How do I move items from my shopping list to my Whole Foods Market cart?

When you scroll to the bottom of your cart on Primenow.com or in the Prime Now app, you'll see items added to your shopping list along with a link to search for that item at Whole Foods Market. Click the link to see the search results, and select 'add to cart' for the item you've selected.

Troubleshooting

Some items I requested aren't in my cart.

Sometimes Alexa misunderstands your request for an item as a request to add it to your shopping list, or she doesn't find a result for the item requested and adds a search reminder link to your cart. To view your shopping list and reminders, scroll to the bottom of the list of items in your Whole Foods Market cart in Prime Now.

Alexa isn't picking the right amount for items I ask her to pick.

Alexa is still learning to understand quantities and weights. Review quantity and weight for items in your cart before you check out with Prime Now.

Alexa said she sent a link to my phone but I never received it.

Alexa doesn't know when you've disabled push notifications on your phone. You'll need to enable notifications both in app and in your phone's settings. To enable notifications, go to general settings in your phone, select notifications and enable notifications for Amazon and for Prime Now. In your Prime Now app, tap the menu in the top left corner, select Your Account, Notification Settings, enable push notifications and SMS text messaging. Download the Prime Now app on the App Store or Google Play.

Back to top

Get to Know Us Make Money with Us **Amazon Payment Products** Let Us Help You

Shop Whole Foods with Alexa @ Amazon.com

Careers Sell on Amazon Blog About Amazon Sell Your Services on Amazon

Sell Under Private Brands Sell on Amazon Handmade Amazon Rewards Visa Signature Cards Amazon.com Store Card

Shop with Points

Your Account Your Orders Shipping Rates & Policies

Amazon com Store Card Credit Builder

Amazon Business Card Amazon Prime

Investor Relations Sell on Amazon Business Amazon Devices Sell Your Apps on Amazon Amazon.com Corporate Credit Line

Returns & Replacements Manage Your Content and Devices

Tour an Amazon Fulfillment Center

Become an Affiliate Advertise Your Products Credit Card Marketplace Reload Your Balance

Amazon Assistant Help

Audiobook Publishing Made Easy

Amazon Rapids Fun stories for kids on the go

CreateSpace Indie Print Publishing Made Easy

Woot! Deals and Shenanigans

Kindle Direct Publishing Indie Digital Publishing Made Easy

Amazon Second Chance Pass it on, trade it in, give it a second life

Self-Publish with Us Amazon Currency Converter

> See More

English

United States

Amazon Music Stream millions of songs

Amazon Business Everything For

Amazon Web Services Scalable Cloud Computing Services

East Dane Designer Men's Fashion

Amazon Photos Unlimited Photo Storage Free With Prime

Amazon Advertising Find, attract, and engage customers

AmazonFresh Groceries & More Right To Your Door

Audible Listen to Books & Original Audio Performances

Fabric Sewing, Quilting & Knitting Prime Video Direct Video Distribution Made Easy

Ring Smart Home Security Systems

Amazon Drive Cloud storage from Amazon

AmazonGlobal Ship Orders Internationally

Book Depository Books With Free Delivery Worldwide

Shopbop Designer Fashion Brands

Subscribe with Amazon Discover & try subscription services

6pm Score deals on fashion brands

Home Services Handpicked Pros Happiness Guarantee

Box Office Mojo Find Movie Box Office Data

IMDb Movies, TV & Celebrities Amazon Warehouse Great Deals on Quality Used Products

PillPack Pharmacy Simplified AbeBooks Books, art & collectibles

Amazon Inspire Digital Educational

ComiXology Thousands of Digital Comics

IMDbPro Get Info Entertainment Professionals Need

Whole Foods Market America's Healthiest Grocery Store

Amazon Renewed Refurbished products with a warranty

Alexa Actionable Analytics for the Web

Amazon Restaurants Food delivery from local restaurants

DPReview Digital Photography

Prime Now FREE 2-hour Delivery on Everyday Items

Conditions of Use Privacy Notice Interest-Based Ads © 1996-2019, Amazon.com, Inc. or its affiliates